Daily market
Report
05 Mar 25



Parity Movements (implied price moves)

USA Movement (Overnight)		Cents	Currencies	05-Mar-25		08:09:02
CORN CBOT (Jul25)	462.50	3.25	R/\$ last	R 18.44	198	-0.1232
SOY CBOT (May25)	999.50	-4.25	Euro=	\$ 1.06	33	0.0122
W1 CBOT (May25)	538.25	-5.25	GOLD	\$ 2,9	18	0.2650
W2 KCBT (May25)	549.75	-7.50	BRENT	\$ 70.	79	0.09
BlackSea Wheat (Near)	217.00	0.00				
Index Change						
Maize (Jul25)	3,359	R 1.33	Wheat CBOT (May25)	3,6	49	R -60.19
Soya (May25)	6,775	R -74.24	Wheat Kansas (May25)	3,7	27	R -76.07
BlackSea Wheat Near	4,004	R -26.73	RAND EFFECT ON WHEAT PARITY	3,7	78	-R 25.23



South African Rand (ZAR)

USD/ZAR Weekly: Bearish > R18.30

- Tariffs might be expected to boost the USD but recent weak economic data is weakening the USD [strength in the ZAR] Reuters
- While weaker than R18.30 the medium-term ZAR is bearish.

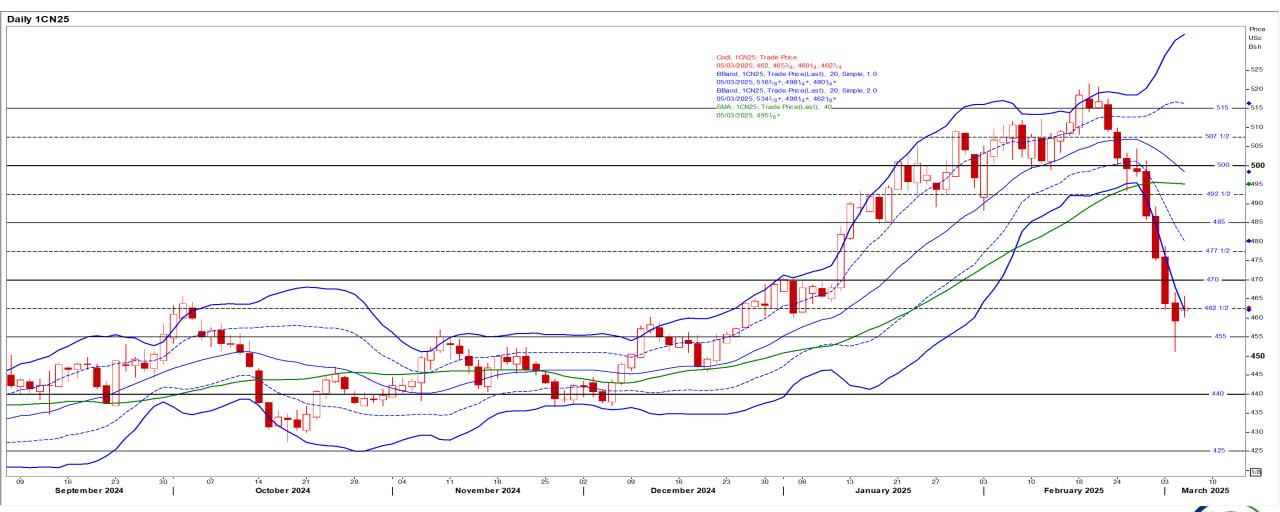




USA Corn

Jul25 Daily: Contract status bearish < \$4.70

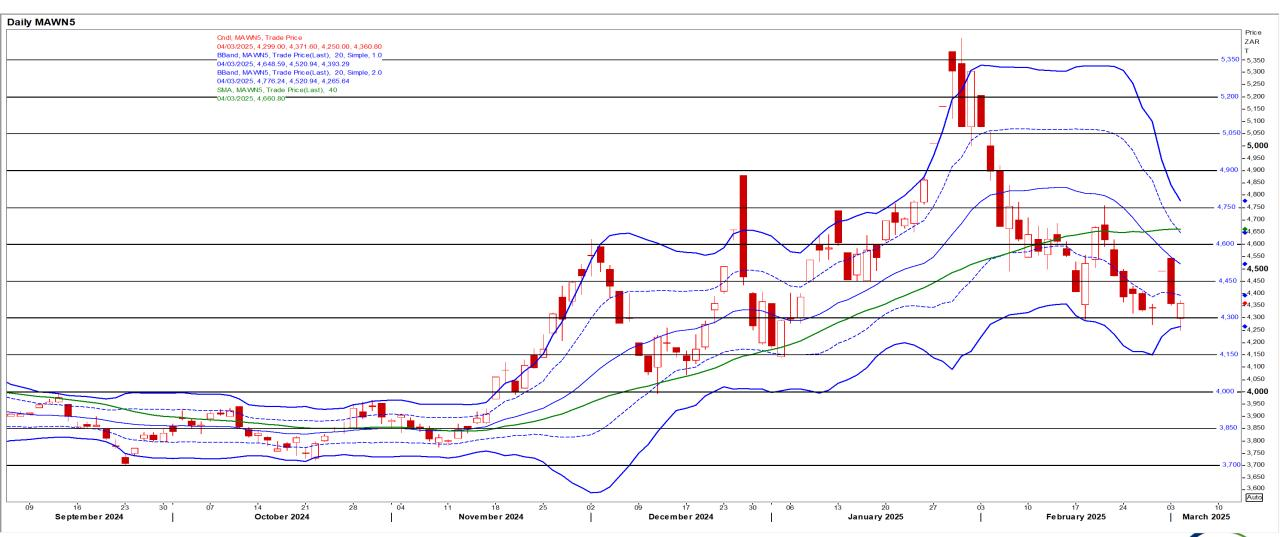
• Corn and beans fell to lowest 2025 levels on heightened concerns that Trump's trade policies would curb demand for US goods – Reuters





White Maize

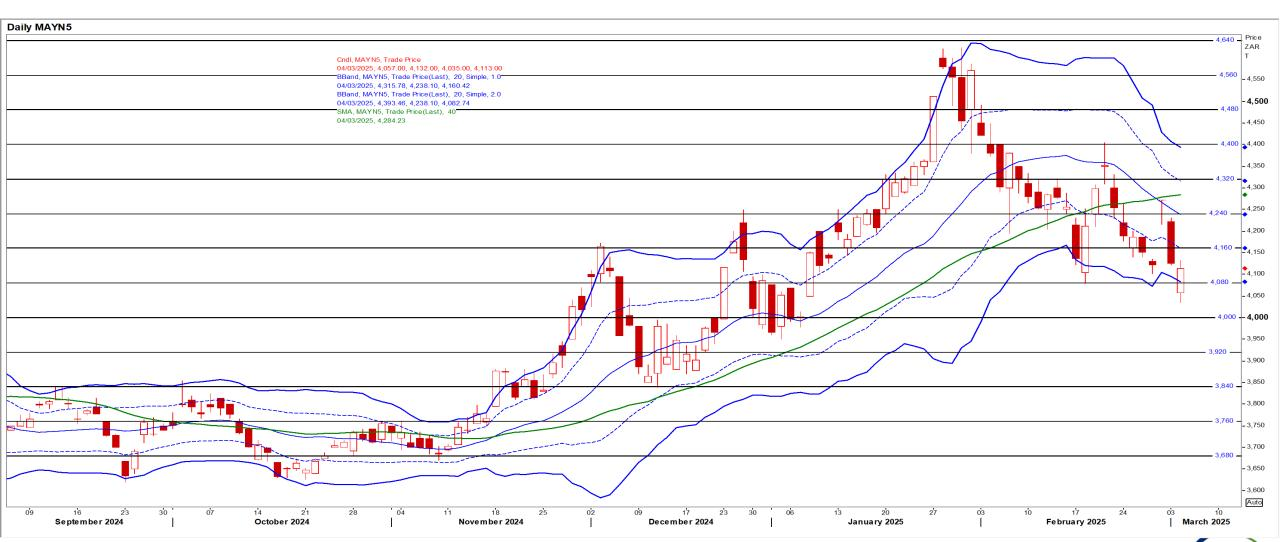
Jul25 Daily: Contract status bearish < R4600





Yellow Maize

Jul25 Daily: Contract status bearish < R4160

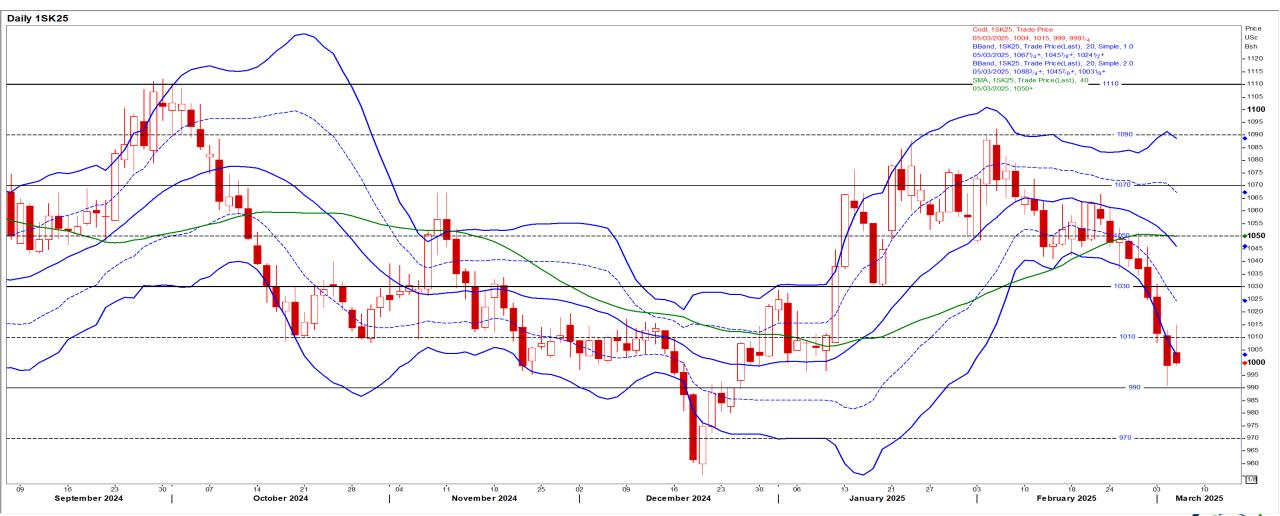




USA Soya

May25 Daily: Contract status bearish < \$10.30

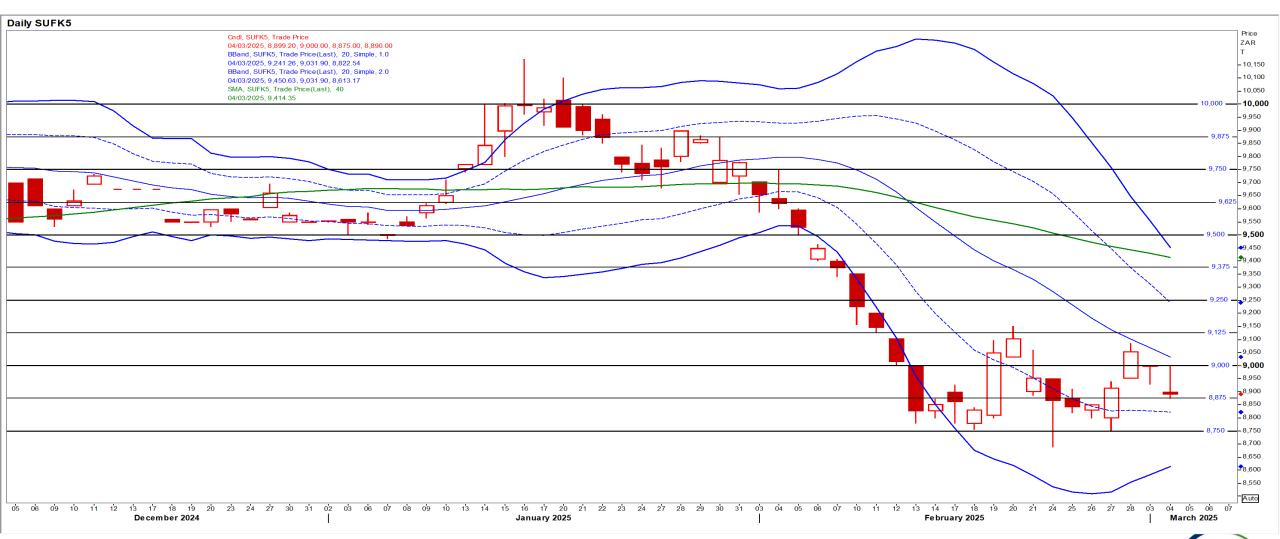
• Corn and beans fell to lowest 2025 levels on heightened concerns that Trump's trade policies would curb demand for US goods – Reuters





Suns

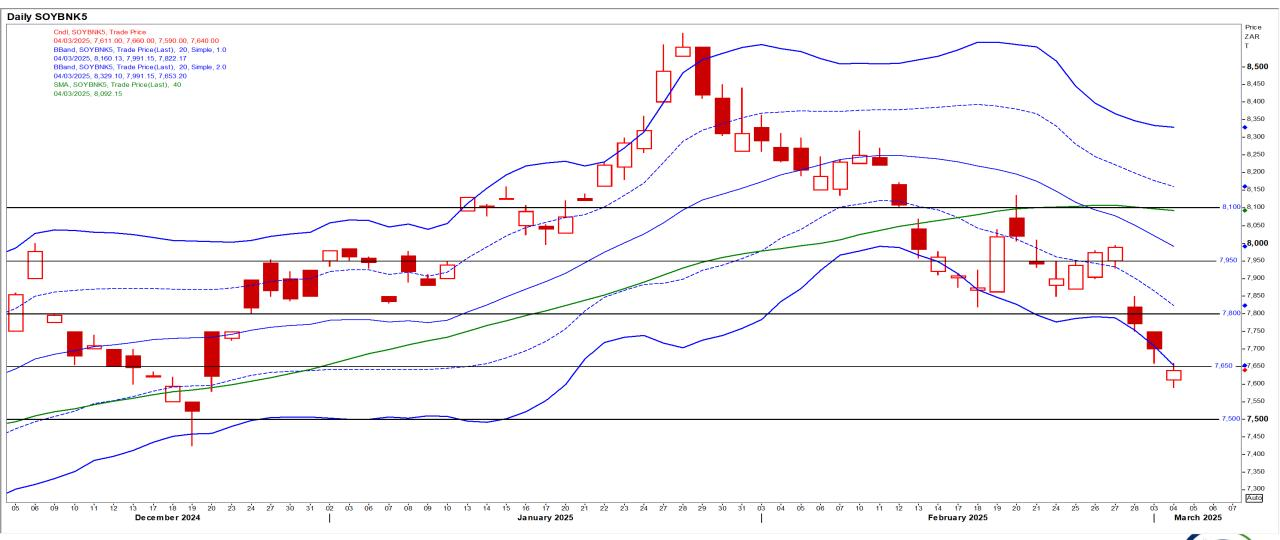
May25 Daily: Contract status very bearish < R9500





SA Soya

May25 Daily: Contract status very bearish < R7800





US KANSAS Wheat

May25 Daily: Contract very bearish < \$6.00

• All three products dropped to lowest since Jan25 amid trade tensions between the world's top exporters and importers of agricultural goods – Reuters





SA Wheat

May25 Daily: Contract status very bullish > R6160

